BSA Insights

ANALYZE, UNDERSTAND AND TRANSFORM YOUR STATS INTO SMART DECISIONS WITH POWERFUL VISUALS AND REAL-TIME INSIGHTS

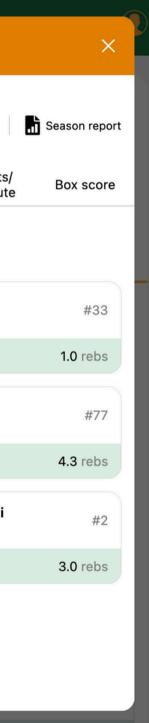




10

Team season profile

<u>\</u>				• e			
Feam stats							
Unicaja • 14 Play	_				< Sha	re team 🛛 🔹 🛨 New	ı filter
Roster Stats	Advanced (Games Shot chart	Shot zones Lineups	s On/Off Playe composi		Leaders	Stats/ Minute
			Stats Number	Name			
Tyson Carter Unicaja •	#11	Kendrick Perry Unicaja •	#55	Kameron Taylor Unicaja ●	#6	Killian Tillie Unicaja •	
11.5 pts 4.8 ast	1.3 rebs	10.8 pts 4.0 as	st 1.8 rebs	10.0 pts 2.8 ast	3.8 rebs	8.7 pts 1.	.7 ast
Tyson Pérez Unicaja •	#0	Dylan Osetkows Unicaja •	ski #1	David Kravish Unicaja •	#45	Yankuba Sin Unicaja •	ma
8.5 pts 0.8 ast	5.3 rebs	8.0 pts 1.3 as	t 5.8 rebs	8.0 pts 0.0 ast	1.0 rebs	7.7 pts 0.1	.7 ast
Nihad Djedovic Unicaja	#14	Tyler Kalinoski Unicaja •	#4	Jonathan Barreiro Unicaja ●	#7	Olek Balcero Unicaja •	owski
7.0 pts 1.8 ast	1.8 rebs	5.8 pts 2.0 as	st 1.3 rebs	5.3 pts 0.3 ast	3.5 rebs	4.8 pts 1.3	.8 ast
Alberto Díaz Unicaja •	#9	Melvin Ejim Unicaja •	#3				
4.5 pts 2.0 ast	0.0 rebs	4.3 pts 2.3 as	t 2.0 rebs				



Filter by season

Filter by games

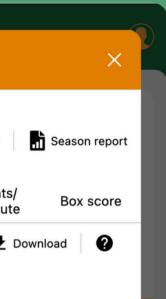
Share your team

Season Report

<u>CLICK HERE TO</u> <u>SEE PLAYER</u> <u>PROFILE TUTORIAL</u>

Team season advanced stats

(a	WHO OF						c		_		
	Team s	tats									
	Rundación Nunceja Baloncosto	Jnicaja • 14 Pl Season Season 2024-202	_						< Share	team • - Ne	ew filter
	Roster	Stats	Advanced	Games Shot	chart Shot zone	es Lineups	On/Off	Player composition	Systems	Leaders	Stat Minu
						Four factors				Advanced repor	t 📕
					60.3 eFG%			26.3 FTr			
						Ratings					
					27.65 et rating Offens	124.51 ive rating (OER)	96.8 Defensive rati				
						Scoring					
				1.39 Points per s	1.2 shot Points per		124.51 ts per 100 poss	73. sessions Pa			
					0.7	1.2	1.2				

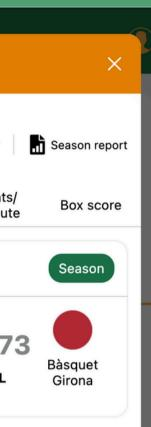


View a team's advanced stats with clear visuals and key metrics. You can also download the data in CSV format for further analysis.

CLICK HERE TO SEE ADVANCED REPORT TUTORIAL

Team season games

6	HAG Dags									_		
	Team st	ats										
-	Rindecia Bindecia Binorestro	I nicaja ● 14 P Season Season 2024-20	Players 025							< Shar	e team 🗕 🛨 N	ew filter
l	Roster	Stats	Advanced	Games	Shot chart	Shot zones	Lineups	On/Off	Player composition	Systems	Leaders	Stats, Minute
	19 Oct.	2024	Season	12 Oct.	2024	Seaso	n	6 Oct. 2024	Se	eason	28 Sep. 2024	
	Ley Corr	ma	Unicaja	Unic	IVI	63 Hiopos Lleida		Coviran Granada		icaja	Unicaja	FINAL

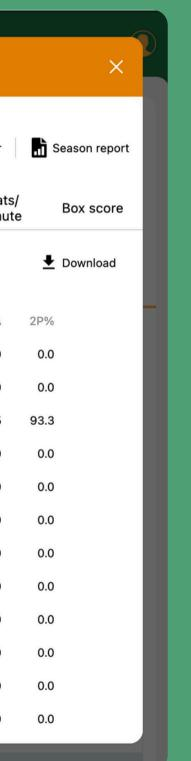


Have a quick view of all the games the team played during the season. By clicking on any game you can view all it's stats.

<u>CLICK HERE TO</u> <u>SEE GAME</u> <u>STATS TUTORIAL</u>

Team shot zones

(1100 DA)								
Team stats								
Unicaja • 14 Players						< Share tea	am • -	- New filter
Roster Stats Advanced Ga	imes Shot chart	Shot zones	Lineups On/Off	Player compositi	on ^S	Systems	Leaders	Stats Minut
		My tean	n Opponents					
×			SHOT TYPE	FGM-FGA	FG%	3PM-3PA	3P%	2PM-2PA
			Layup	0-0	0.0	0-0	0.0	0-0
0 / 0 0.0 % 5 / 6 83.3 % 1 / 4 25.0 %	0 / 4 0.0 %	/ 0 9 %	Driving layup	0-0	0.0	0-0	0.0	0-0
2/8	× 0/3 0.0 %		Dunk	14-15	93.3	0-0	0.0	14-15
× × • • • • • • • • • • • • • • • • • •			Putback / Tip in	0-0	0.0	0-0	0.0	0-0
× × × 18.8 %	5 / 11 45.5 % ×		Alley oop	0-0	0.0	0-0	0.0	0-0
×°××× ×°×××	° × × × × × × × × × × × ×		Shot	0-0	0.0	0-0	0.0	0-0
× 12/30 40.0 % × 69/106 5.1 %	× × 9/29 31.0 %		Hook shot	0-0	0.0	0-0	0.0	0-0
		9×	Floating jump shot	0-0	0.0	0-0	0.0	0-0
×8× ~~ ×	xx x xx x xx x		Fadeaway jump shot	0-0	0.0	0-0	0.0	0-0
	89 x	°	Turnaround jump shot	0-0	0.0	0-0	0.0	0-0
			Step back jump shot	0-0	0.0	0-0	0.0	0-0
			Pull up jump shot	0-0	0.0	0-0	0.0	0-0



Get a detailed view of your team's shooting percentages from each zone on the court, alongside your opponent's. Quickly compare shooting performance by shot type for deeper insights.

Team best lineups

6	WING OFA							¢		_		
	Teams	stats										
	Pardación Unicaja Ratinesisto	Unicaja • 14 Pla Season Season 2024-202	_							< Share	team • -	New filter
	Roste	r Stats	Advanced	Games	Shot chart	Shot zones	Lineups	On/Off	Player composition	Systems	Leaders	Stats Minut
						Lineups	Team lineups	report preview				
	Best plu	us-minus lineup										
		#1 Dylan Osetkowski		#4 Tyler Kali	noski		#6 Kameron Taylor		#11 Tyson	Carter		#77 Yankuba S
	Best sc	oring lineup										
		#1 Dylan Osetkowski		#4 Tyler Kali	noski		#6 Kameron Taylor		#11 Tyson	Carter		#77 Yankuba S
	Best de	fending lineup										
		#3 Melvin Ejim		#6 Kameron	Taylor		#11 Tyson Carter	(#55 Kendri	ck Perry		#77 Yankuba S
	Best re	bounding lineup										
	(a)	#0 Tyson Pérez	(B)	#2 Olek Balc	erowski		#6 Kameron Taylor		#14 Nihad	Djedovic		#55 Kendrick
	Best as	sisting lineup										
		#1 Dylan Osetkowski		#4 Tyler Kali	noski		#6 Kameron Taylor		#11 Tyson	Carter		#77 Yankuba s
	Best st	ealing lineup										
		#1	-	#1			#6		#11			#77

		×	
. 1	Season re	port	
s/ ite	Box sco	ore	
a Sima			
a Sima			
a Sima			
k Perry			
a Sima			

See the best lineup for each stat to identify the most effective player combinations and understand where your team performs at its best.

Team lineups table

(inte est				_			10					
	Team stats												
	Unicaja • 14 Players Season Season 2024-2025	•								4	Share team	• - N	ew filter
	Roster Stats Advanced	Games	Shot	chart Sh	ot zones	Lineups	On	n/Off	Player composition	Syster	ns L	eaders	Stats, Minute
				Lir	neups	Team line	ups report (preview					
			Show opp	onent's stats	В	ox score	Advanc	ced	🛨 Download	d 😧			
l	LINEUPS	GAMES	MIN	POSS	OER	DER	NET	EFG%	TS%	3PAR	FTR	ORB%	DRB%
	#3 Melvin Ejim, #4 Tyler Kalinoski, #7 Jonathan Barreiro, #55 Kendrick Perry, #77 Yankuba Sima	1	08:38	16.0	106.4	98.0	8.4	75.0	56.7	50.0	60.0	0.0	85.7
	Opponent		08:38	16.3	98.0	106.4	-8.4	53.3	63.3	60.0	0.0	14.3	0.0
	#1 Dylan Osetkowski, #4 Tyler Kalinoski, #7 Jonathan Barreiro, #55 Kendrick Perry, #77 Yankuba Sima	2	08:21	14.4	125.0	109.1	15.9	56.3	79.5	25.0	0.0	28.6	83.3

 \times Season report its/ Box score TRB% AST/ 6 7 46.2 53.8 53.8 3

View a full table of all team lineups with the option to filter by basic or advanced stats. You can choose to include opponent stats and download the data in CSV format for deeper analysis.

Team players on/off data

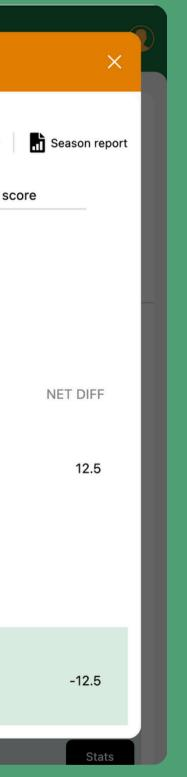
6	HUNG OFA										¢.		_	_			
	Team st	ats															
		nicaja 🌒 🕴 14 Playe	ſS	<u>`</u>													
	Fundación Unicaja Babrosito	Season Season 2024-2025	•										•	Share te	am 🕴 🛨	New filter	
	Roster	Stats A	dvanced	Games	S	hot chart	Shot zo	nes l	_ineup	S	On/Off	Player compositi	on Sys	tems	Leaders	Stat Minu	
					Show	opponent's s	stats	Box sc	ore	Adv	ranced	🛨 Dowr	nload				
	N°	PLA	YER ON/OF	F GAM	1ES	MIN	POS	S OI	ĒR	DER	NET	EFG%	TS%	3PAR	FTR	ORB%	[
	0	Tyson Pe	érez O	N	4	52:27	94.0	0 144	.7	111.1	33.6	66.3	77.6	48.3	30.3	45.0	
			OF	F		107:33	199.2	2 115	5.0	90.5	24.5	57.2	60.9	39.9	24.3	22.1	
		Oppor	nent O	N			91.8	B 11 [°]	1.1	144.7	-33.6	54.7	50.6	36.5	41.9	16.7	
			OF	F			204.	5 90	.5	115.0	-24.5	46.1	48.3	45.2	30.1	24.0	
	1	Dylan Osetkov	vski O	Ν	4	66:51	125.	5 118	8.7	83.5	35.2	52.5	66.2	38.1	24.6	35.0	
			OF	F		93:09	167.0	6 128	.9	107.1	21.8	66.7	66.2	46.5	27.8	24.2	
		Oppor	nent O	N			128.:	2 83	5.5	118.7	-35.2	45.4	40.9	42.9	33.7	24.6	
			OF	F			168.	1 10	7.1	128.9	-21.8	51.1	55.7	42.3	33.8	19.8	
	2	Olek Balcerov	vski O	Ν	4	70:40	124.	1 124	.9	103.1	21.7	61.6	63.9	48.1	25.9	24.0	
			OF	F		89:20	169.0	0 124	.3	92.4	31.9	59.4	68.0	39.0	26.6	32.9	
		Oppor	nent O	Ν			123.	1 103	3.1	124.9	-21.7	48.6	52.8	39.0	35.2	25.8	
			OF	F			173.	1 92	.4	124.3	-31.9	48.9	46.5	45.2	32.6	18.8	

		×	
.1	Sease	on report	
s/ te	Box	k score	
DR	B%	TRB%	-
8	3.3	64.6	
7	6.0	51.1	
5	5.0	35.4	
7	7.9	48.9	
7	5.4	55.4	
8	0.2	55.1	
6	5.0	44.6	
7	5.8	44.9	
7	4.2	51.8	
8	31.3	57.7	
7	6.0	48.2	
6	67.1	42.3	

See team performance with each player on and off the court through a sortable table. Filter by basic or advanced stats, include opponent data if needed, and download the table in CSV format.

Team players composition stats

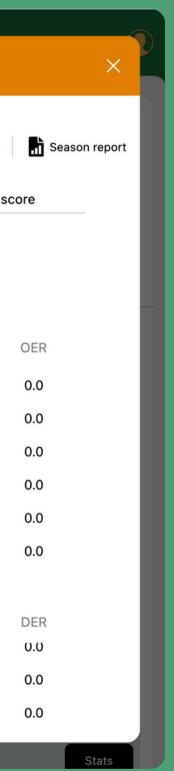
WING DAY						_	_				_		
Team	stats												
Rudición Utriceito	Unicaja Season Seaso Roster	• 15 Pl n 2024-202 Stats	ayers 25 Advanced	• Games S	Shot char	t Shot zor	nes Lineups	On/Off	Player col	mposition Sys			• New filter
				🖌 Show	opponen	t's stats	Box score			坐 Download	2 Legend		
			9 #17 C	1 Tyson 🙃 Carter		#45 David Kravish	Ō	#0 Tyson Pérez		Select team player		Select team player	
		PLAYER	SELECTION	ON/OFF	GAMES	MIN	POSS	POSS DIFF	OER	OER DIFF	DER	DER DIFF	NET
#11 Tyso	on Carter,		Kravish, #0 Tyson Pérez	ON	14	73:11	139	-1134	117.3	6.2	102.8	-6.3	14.5
				OFF		646:49	1273		111.1		109.0		2.0
			Opponent	ON			144	-1128	102.8	-6.3	117.3	6.2	-14.5
GAR 3r F	PLUS BAS	SKET		19 PI	ayers		Stat	ts 19 Pl	ayers		Stats	19 Players	



Select between 1 and 5 players to see how the team performs with them on or off the court. You can also download detailed CSV files for player on/off stats, pairs, trios, quartets and full lineups.

Team season system stats

(*	HUNNG OF											_	_			
	Team s	tats														
	Rundación Julicaja Julicosto	Jnicaja • 15 Play Season Season 2024-2025 oster Stats	ers Advancec	▼ I Games	s Shot chart	Shot zones Li	neups	On/Off	Playe	r compo	sition	Systems	•	nare team ers Sta		lew filter
				Му	team Op	ponents	S	elect a s	ystem		لع Dov	wnload	? Leg	end		
							Offen	sive play	/s							
		PLA	YS↓	TIMES	SUCCESSES	FAILURES	EFF%	PTS	2PM	2PA	2P%	3PM	3PA	3P%	TOV	PFD
		Fast b	reak	0	0	0	0.0	0	0	0	0.0	0	0	0.0	0	0
		Off P	lay 1	0	0	0	0.0	0	0	0	0.0	0	0	0.0	0	0
		S	tatic	0	0	0	0.0	0	0	0	0.0	0	0	0.0	0	0
		Syst	em 1	0	0	0	0.0	0	0	0	0.0	0	0	0.0	0	0
$\left(\right)$		Trans	ition	0	0	0	0.0	0	0	0	0.0	0	0	0.0	0	0
		fa	dsfd	0	0	0	0.0	0	0	0	0.0	0	0	0.0	0	0
							Defer	isive play	16							
		PLA	YS↓	TIMES	SUCCESSES	FAILURES	EFF%	PTS	2PM	2PA	2P%	3PM	3PA	3P%	TOV	PFD
		Det P	lay 1	U	υ	U	0.0	υ	U	υ	0.0	U	υ	0.0	U	υ
		Man to	man	0	0	0	0.0	0	0	0	0.0	0	0	0.0	0	0
		P	ress	0	0	0	0.0	0	0	0	0.0	0	0	0.0	0	0
	3r DI	US BASKET			19 Plavers		Stats	19	Plavers			S	tats	19 Pla	vers	



Analyze your team's offensive and defensive system stats with a detailed breakdown. Use the selector to choose a system and see how it performs against each opposing system.

Team rankings by stats

(HG DAL							0		_		
	Team s	tats										
	Fundación Unicaja Nationatio	Jnicaja ● │ 14 F ^{Season} Season 2024-20		•						< Sh	are team 🛛 🔹 🚍	- New filter
	Roster	Stats	Advanced	Games	Shot chart	Shot zones	Lineups	On/Off	Player composition	Systems	s Leaders	Stat Minu
				MIN	PTS	FGA	FG%	N°		PLAYER	OREB	
$\left(\right)$				ЗРА	3P%	2PA	2P%	0		on Pérez	2.3	
I.				FTA	FT%	OREB	DREB		Dylan Ose		1.3	
l				REB	AST	TOV	STL	2	Olek Balo Jonathan		1.3 0.8	
				BLK	PF	PFD	+/-	3		lvin Ejim	0.7	
								33		ian Tillie	0.7	
					👲 Do	ownload		14	Nihad [Djedovic	0.5	
								77	Yanku	ba Sima	0.3	
								4	Tyler K	Calinoski	0.3	
								11	Tyso	n Carter	0.3	
								55	Kendri	ck Perry	0.3	
								6	Kamero	n Taylor	0.0	
								9		rto Díaz	0.0	
				_				45	David	Kravish	0.0	

📩 Season report

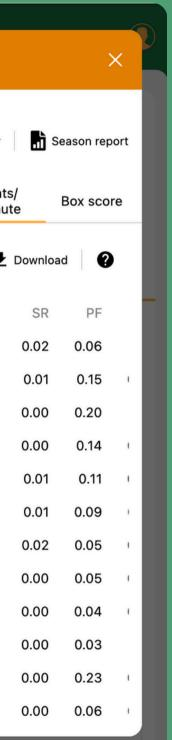
ats/ nute Box score

 \times

Choose any stat and instantly see a player ranking based on that metric. Quickly identify top performers and compare individual contributions across the team.

Team box score per minutes

	11111 G BY											80						
	Team st	tats																
	Fundación Uniceja Baronosato	Jnicaja I 14 Players	5												< Shar			lew filter
	Fundación Uniceja Baloncesto	Season Season 2024-2025		•											Shar	e team	• - K	ew mer
	Roster	Stats Ad	vanced	Gar	nes	Shot ch	art S	hot zones	Liı	neups	On/	Off	Player composit		Systems	Lea	aders	Stats Minut
								1 Min	20	0 Min	40 N	ſin						<u>+</u>
	N°	PLAYER	PTS	FGM	FGA	3PM	ЗРА	2PM	2PA	FTM	FTA	OREB	DREB	REB	AST	TOV	STL	BLK
H	0	Tyson Pérez	0.65	0.19	0.29	0.04	0.06	0.15	0.23	0.23	0.31	0.17	0.23	0.40		0.06	0.02	0.00
	1	Dylan Osetkowski	0.48	0.16	0.51	0.04	0.22	0.12	0.28	0.10	0.10	0.07	0.27	0.34	0.07	0.03	0.10	0.01
	2	Olek Balcerowski	0.27	0.10	0.14	0.03	0.04	0.07	0.10	0.04	0.06	0.07	0.10	0.17	0.10	0.03	0.04	0.06
	3	Melvin Ejim	0.27	0.10	0.27	0.02	0.04	0.08	0.23	0.04	0.08	0.04	0.08	0.12	0.14	0.02	0.04	0.00
	4	Tyler Kalinoski	0.28	0.11	0.26	0.05	0.15	0.06	0.11	0.01	0.01	0.01	0.05	0.06	0.10	0.05	0.00	0.00
	6	Kameron Taylor	0.58	0.23	0.42	0.10	0.22	0.13	0.20	0.01	0.03	0.00	0.22	0.22	0.16	0.07	0.07	0.00
	7	Jonathan Barreiro	0.34	0.15	0.31	0.03	0.16	0.11	0.15	0.02	0.06	0.05	0.18	0.23	0.02	0.08	0.03	0.00
	9	Alberto Díaz	0.42	0.14	0.23	0.09	0.19	0.05	0.05	0.05	0.09	0.00	0.00	0.00	0.19	0.00	0.05	0.00
	11	Tyson Carter	0.58	0.21	0.44	0.08	0.24	0.14	0.20	0.08	0.08	0.01	0.05	0.06	0.24	0.10	0.05	0.00
	14	Nihad Djedovic	0.42	0.14	0.32	0.05	0.15	0.09	0.17	0.11	0.14	0.03	0.08	0.11	0.11	0.03	0.03	0.00
	33	Killian Tillie	0.84	0.35	0.45	0.13	0.19	0.23	0.26	0.00	0.06	0.06	0.03	0.10	0.16	0.00	0.03	0.00
	45	David Kravish	0.45	0.17	0.28	0.11	0.11	0.06	0.17	0.00	0.00	0.00	0.06	0.06	0.00	0.00	0.00	0.00



View the full team box score with the option to display stats per 1, 20 or 40 minutes. This allows you to compare player performance more accurately based on playing time.

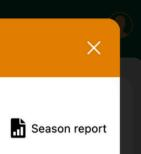
Team global box score

Strute Dr.										t.				_					
Team st	tats																		×
Rundsción Indicase Batrocete	Jnicaja ● │ 14 Players Season Season 2024-2025	•											<	Share tea	am	- New	filter	Seaso	n report
Roster	Stats Adv	vanced	Games	Sho	ot chart	Shot z	ones	Lineups	6	On/Off		ayer oosition	Syste	ems	Leader	S	Stats/ Minute	Box	score
							Aver	age	Total								₹ Do	wnload	0
N°	PLAYER	GAMES	MIN	PTS	FGM	FGA	FG%	3PM	3PA	3P%	2PM	2PA	2P%	FTM	FTA	FT%	OREB	DREB	REB
0	Tyson Pérez	4	13:06	8.5	2.5	3.8	66.7	0.5	0.8	66.7	2.0	3.0	66.7	3.0	4.0	75.0	2.3	3.0	5.3
1	Dylan Osetkowski	4	16:42	8.0	2.8	8.5	32.4	0.8	3.8	20.0	2.0	4.8	42.1	1.8	1.8	100.0	1.3	4.5	5.8
2	Olek Balcerowski	4	17:40	4.8	1.8	2.5	70.0	0.5	0.8	66.7	1.3	1.8	71.4	0.8	1.0	75.0	1.3	1.8	3.0
3	Melvin Ejim	3	16:12	4.3	1.7	4.3	38.5	0.3	0.7	50.0	1.3	3.7	36.4	0.7	1.3	50.0	0.7	1.3	2.0
4	Tyler Kalinoski	4	20:21	5.8	2.3	5.3	42.9	1.0	3.0	33.3	1.3	2.3	55.6	0.3	0.3	100.0	0.3	1.0	1.3
6	Kameron Taylor	4	17:13	10.0	4.0	7.3	55.2	1.8	3.8	46.7	2.3	3.5	64.3	0.3	0.5	50.0	0.0	3.8	3.8
7	Jonathan Barreiro	4	15:24	5.3	2.3	4.8	47.4	0.5	2.5	20.0	1.8	2.3	77.8	0.3	1.0	25.0	0.8	2.8	3.5
9	Alberto Díaz	2	10:43	4.5	1.5	2.5	60.0	1.0	2.0	50.0	0.5	0.5	100.0	0.5	1.0	50.0	0.0	0.0	0.0
11	Tyson Carter	4	19:51	11.5	4.3	8.8	48.6	1.5	4.8	31.6	2.8	4.0	68.8	1.5	1.5	100.0	0.3	1.0	1.3
14	Nihad Djedovic	4	16:32	7.0	2.3	5.3	42.9	0.8	2.5	30.0	1.5	2.8	54.5	1.8	2.3	77.8	0.5	1.3	1.8
33	Killian Tillie	3	10:21	8.7	3.7	4.7	78.6	1.3	2.0	66.7	2.3	2.7	87.5	0.0	0.7	0.0	0.7	0.3	1.0
45	David Kravish	1	17:39	8.0	3.0	5.0	60.0	2.0	2.0	100.0	1.0	3.0	33.3	0.0	0.0	0.0	0.0	1.0	1.0

See the full season box score for your team with the option to view either average stats or total stats. Easily switch between both views to analyze overall performance or game-by-game consistency.

Player season profile

(Sumo	0.3,5						
	Player	stats					
		#11 Tyson Carter	Unicaja 鱼				
	9	Season Season 2024-2025	•				- New filter
		Stats	Advanced	Games	Shot chart	Shot zones	Bo
				20:18 12.18	1.57 3.39		
				Minutes Points	Rebounds Assists		
				0.14 1.43	3 0.21 0.	29	
				Off. rebounds Def. rebo	unds Blocks Shots r	rejected	
				48.3 37.5	60.5	88.1	
				FG % 3PTS %	2PTS %	FT %	
				1.54 0.71	1.86 2.07	7	
				Turnovers Steals	Personal fouls Fouls dr	awn	
				11.71	11.79 2.1	8	
				Performance Index R			



Box score

Filter by season

Filter by games

Season Report

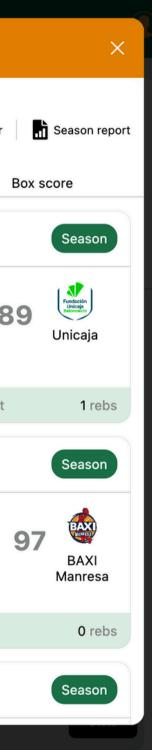
Player's season advanced stats

and og							
Player	stats						
	#11 Tyson Carter U	nicaja 🔹					
	Season Season 2024-2025	•					- New filter
	Stats	Advanced	Games		Shot chart	Shot zones	
				Four factors			
				•			
			58.3	0.8 13.	27.7		
			eFG% OI	RB% TOV	% FTr		
			6-670 01		70 F 11		
				Scoring			
				1.14	114.41		
			Points per shot Points p	er possession P	oints per 100 possessions		
				•			
			0.9	1.2	1.1		
			PPFT	PP2PS	PP3PS		
				Shooting			
rah 3r D	LUS BASKET			ن ا			

View a player's advanced stats with clear visuals and key metrics. You can also download the data in CSV format for further analysis.

Player's games summary

#11 Tyson Carter	Unicaja 鱼								
Season Season 2024-2025	5 •							=	New filter
Stats	Advand	ced	Gam	les	Shot	chart	Shot	zones	
9 Apr. 2025	Season	13 Apr. 2025		Season	6 Apr. 2025		Season	30 Mar. 202	5
Unicaja 96 79	Surne Bilbao Basket	Valencia Basket	4 75	Unicaja	Unicaja	114 10	5 🔬 Leyma Coruña	Dreamland Gran Canaria	
arter 12 pts 8 a	ast 2 rebs	18 pts	2 ast	0 rebs	5 pts	2 ast	0 rebs	14 pts	5 ast
Mar. 2025	Season	15 Mar. 2025		Season	8 Mar. 2025		Season	2 Mar. 2025	
105 1 Unicaja	07 👸 Real Madrid	Casademont Zaragoza	4 69	Unicaja	Unicaja	95 78	Coviran Granada	Unicaja	105
24 pts 2 ast	3 rebs	13 pts	4 ast	0 rebs	8 pts	2 ast	2 rebs	8 pts	5 ast
Feb. 2025	Season	2 Feb. 2025		Season	25 Jan. 2025		Season	18 Jan. 2025	5



Check all the games the player participated in, including the final score, starter status, and the player's points, assists and rebounds in each game.

Player's shot chart

Stand Ba					
Player stats					
Season Season 2024-2025	Unicaja •				New filter
Stats	Advanced	Games	Shot chart	Shot zones	
		117-242 48-128	69-114 59-67		
		Field goals 3 pointers	2 pointers Free throws		

🔅 🛛 3r PLUS BASKET

Season report


Box score

Visualize all the player's shot attempts on the court, with makes and misses clearly displayed to better understand their scoring patterns and shooting efficiency.

Player's shot zones

Player stats Unicaja 🔍 #11 Tyson Carter - New filter Season Season 2024-2025 Stats Advanced Games Shot chart Shot zones SHOT TYPE FGM-FGA FG% 3PM-3PA 3P% 2PM-2PA 0.0 Layup 0-0 0.0 0-0 0-0 Driving layup 0-0 0.0 0-0 0.0 0-0 Dunk 9-9 100.0 0-0 0.0 9-9 Putback / Tip in 0-0 0.0 0-0 0.0 0-0 0.0 Alley oop 0-0 0.0 0-0 0-0 0 🙊 Shot 0-0 0.0 0-0 0.0 0-0 Hook shot 0.0 0-0 0.0 0-0 0-0 Floating jump shot 0.0 0-0 0.0 0-0 0-0 ~x00; 0-0 0.0 0.0 Fadeaway jump shot 0 - 00-0 0.0 0.0 Turnaround jump shot 0-0 0-0 0-0 Step back jump shot 0-0 0.0 0-0 0.0 0-0 Pull up jump shot 0.0 0-0 0.0 0-0 0-0 Catch and shoot 0.0 0.0 0-0 0-0 0-0

🚓 🛛 3r PLUS BASKET



Analyze the player's shooting percentages from each zone on the court, along with a detailed table showing shooting stats by shot type for a deeper understanding of their scoring efficiency.

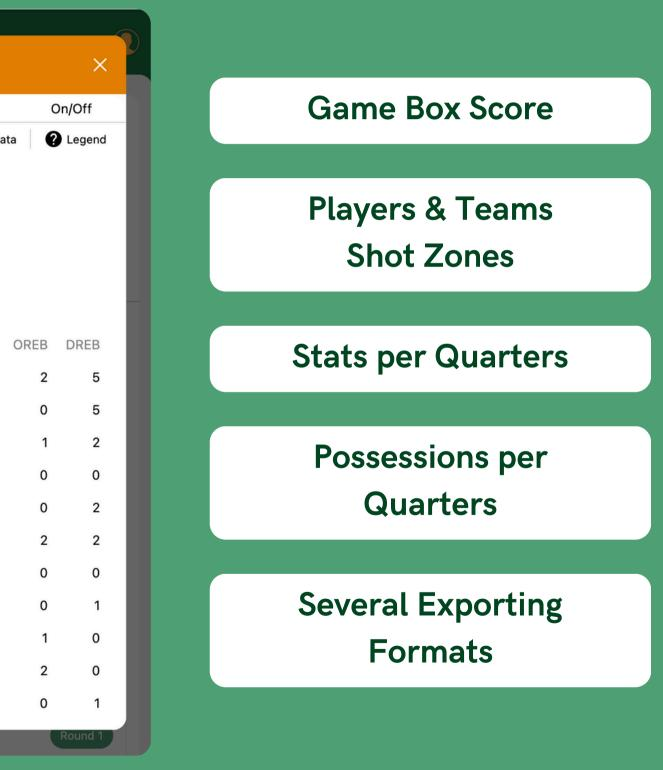
Player's box score

Player	stats															×
	#11 Tyson Carter Unicaja Season Season 2024-2025	•											ΞN	ew filter	a s	eason report
	Stats	Advanced		Games	6		Shot	chart			Shot zo	nes		E	Box sco	re
	OPPONENTS	DATE	SITE	W/L	PF-PA	MIN	PTS	FGM	FGA	FG%	3PM	3PA	3P%	¥ 2PM	Downloa 2PA	d 🕜 2P%
	Bàsquet Girona	28 Sep. 2024	Home	W	90-73	19:51	14	5	11	45.5	2	6	33.3	3	5	60.0
	Unicaja	6 Oct. 2024	Home	L	68-84	22:09	13	6	9	66.7	1	4	25.0	5	5	100.0
	Hiopos Lleida	12 Oct. 2024	Home	w	101-63	21:38	14	4	8	50.0	2	5	40.0	2	3	66.7
	Unicaja	19 Oct. 2024	Home	L	83-90	15:47	5	2	7	28.6	1	4	25.0	1	3	33.3
	Barça	27 Oct. 2024	Home	W	103-96	20:40	2	1	4	25.0	0	2	0.0	1	2	50.0
	Unicaja	2 Nov. 2024	Home	W	109-69	18:26	9	3	8	37.5	0	3	0.0	3	5	60.0
	Unicaja	9 Nov. 2024	Home	L	75-79	22:59	12	5	11	45.5	2	5	40.0	3	6	50.0
	Unicaja	17 Nov. 2024	Home	L	89-106	22:11	25	9	11	81.8	4	4	100.0	5	7	71.4
	La Laguna Tenerife	30 Nov. 2024	Home	W	84-81	15:43	9	3	6	50.0	0	2	0.0	3	4	75.0
	Unicaja	8 Dec. 2024	Home	W	90-77	24:38	14	3	10	30.0	2	7	28.6	1	3	33.3
	Dreamland Gran Canaria	14 Dec. 2024	Home	L	88-94	22:17	30	9	15	60.0	4	9	44.4	5	6	83.3
	Unicaja	22 Dec. 2024	Home	L	88-90	23:53	9	4	8	50.0	1	5	20.0	3	3	100.0
	Río Breogán	28 Dec. 2024	Home	W	86-77	20:26	9	3	7	42.9	3	6	50.0	0	1	0.0
	Unicaia	2.lan 2025	Home	I	77-89	25:38	19	7	19	36.8	1	6	16 7	6	13	46 2
3r P	LUS BASKET															

See all the box score stats the player recorded in every game they played during the season, organized clearly to help you track their contributions and evolution over time.


Game stats

	INC DRA										_		e.				_				
	Game st	tats																			
	Box sco	ore Points	Le	eaders	Stat	s	Ac	dvance	ed	Lead t	racker	Syst	tems	Ρ	lays		Sh	nots	Li	neups	
																			Ŧ	Export da	ata
				POINT	S	Q1	Q2	Q3	Q4	Т	POSSE	SSIONS	Q1	Q2	Q3	Q4	Т				
				Unicaja		19	20	28	23	90	Unicaja		17	19	21	20	77				
				Bàsqu	et Girona	10	17	23	23	73	Bàsque	et Giron	a 18	17	22	19	76				
					Unicaja	В	Bàsquet	Girona		All	Q1		Q2	Q3		Q4					
	Unicaja	(90)											•								
h	N°	PLAYER		MIN	SHOTS	PTS	FG	M	FGA	FG%	3PM	3PA	3P%	2PM	2P/	A 2	P%	FTM	FTA	FT%	
U	0	Tyson Pérez		15:48	•	11		3	5	60.0	0	0	0.0	3)	56	0.0	5	6	83.3	
	1	Dylan Osetkowski	۲	15:46	•	3		1	5	20.0	0	2	0.0	1		33	3.3	1	1	100.0	
	2	Olek Balcerowski	٠	16:38	•	0		0	1	0.0	0	1	0.0	0	(0	0.0	0	0	0.0	
	4	Tyler Kalinoski		16:41	⊕	5		2	4	50.0	1	2	50.0	1		25	0.0	0	0	0.0	
	6	Kameron Taylor		12:02	⊕	6		2	5	40.0	2	3	66.7	0		2	0.0	0	0	0.0	
	7	Jonathan Barreiro	٠	18:29	•	9		4	7	57.1	0	2	0.0	4		58	0.0	1	4	25.0	
	9	Alberto Díaz		15:53	•	9		3	4	75.0	2	3	66.7	1		1 10	0.0	1	2	50.0	
	11	Tyson Carter		19:51	•	14		5	11	45.5	2	6	33.3	3)	56	0.0	2	2	100.0	
	14	Nihad Djedovic	٠	16:42	•	8		2	6	33.3	0	3	0.0	2	3	36	6.7	4	6	66.7	
	33	Killian Tillie		14:09	•	9		4	6	66.7	1	3	33.3	3	3	3 10	0.0	0	0	0.0	
	45	David Kravish		17:39	•	8		3	5	60.0	2	2	100.0	1	3	33	3.3	0	0	0.0	
					28 Sep. 2	024						Rou	nd 1	29 Se	ep. 202	24					



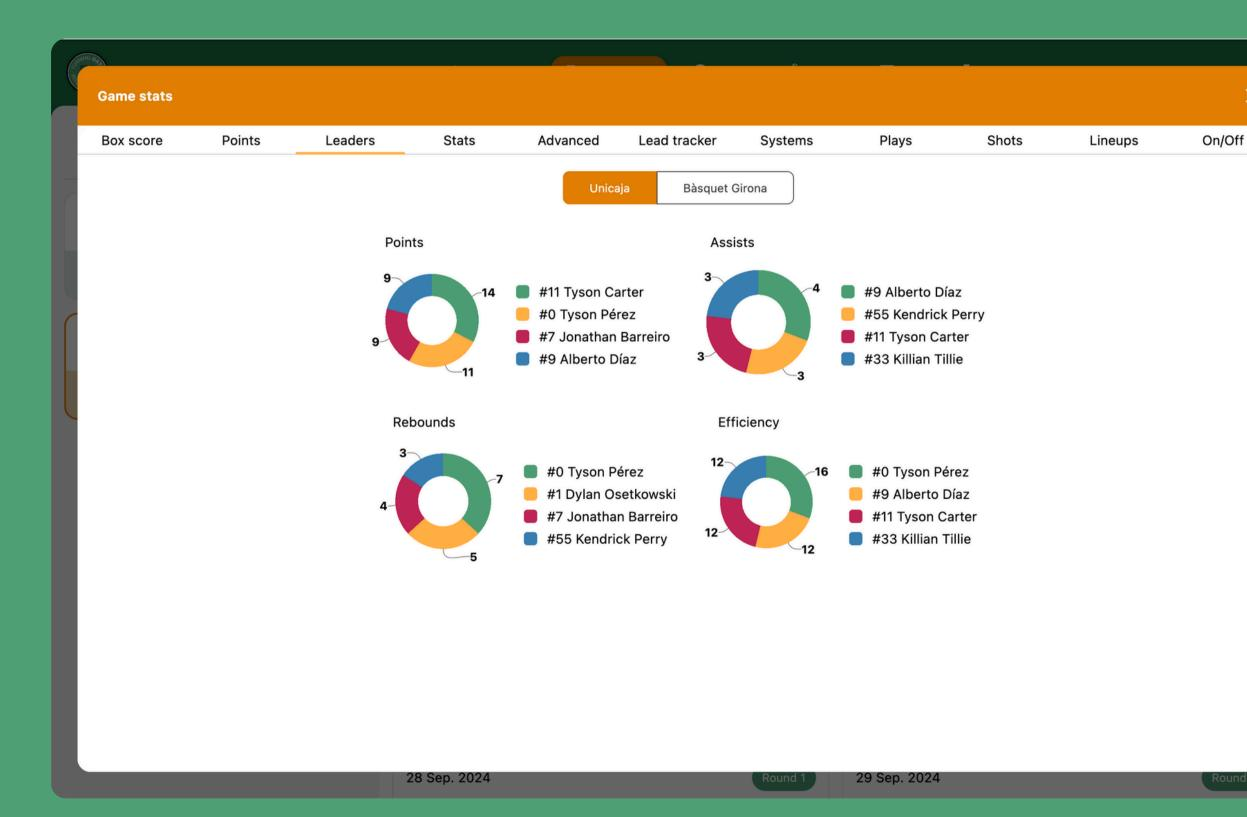
Score evolution

	ING OF								_	
	Game stats									
	Box score	Points	Leaders	Stats	Advanced	Lead tracker	Systems	Plays	Shots	Lineups
	90.0									
l										-
	80.0									
	70.0									
	60.0									
	50.0					5				
	40.0									
	30.0				<u> </u>					
	20.0									
	10.0		<u>, </u>	_						
	0.0									
	0 2	4 6	8 10	12	14 16	18 20 Game points	22 24	26 28	30 32	34 36
				28 Sep. 2024			Round 1	29 Sep. 2024		



See how the game score evolved minute by minute with a dynamic graph that shows momentum shifts and scoring trends throughout the match.

Game leaders



 \times

View the top performers from each team with a breakdown of game leaders across key stats. Quickly see who stood out on both sides during the match.

Stats comparison

(1	WHO Day						e.		_	
	Game stats									
	Box score	Points	Leaders	Stats	Advanced	Lead tracker	Systems	Plays	Shots	Lineups
			90			Points			73	
					0	Points off turnovers	0			
					0	Points in paint	0			
					0	Second chance points	0			
					0	Fast break points	0			
(28		Starters points		43		
н			62			Bench points		30		
				32		Rebounds		28		
				21		Assists	10			
				14		Turnovers		18		
				8		Steals	5			
					1	Blocks	1			
			49.2	2		Field goals %		45.8	3	
			4	40.0		3 pointers %		23.8		
			57.1			2 pointers %			57.9	
			66.7			Free throws %			82.4	

Compare both teams across basic stats with clear bar charts that highlight differences in performance for key metrics during the game.

Round 1

X

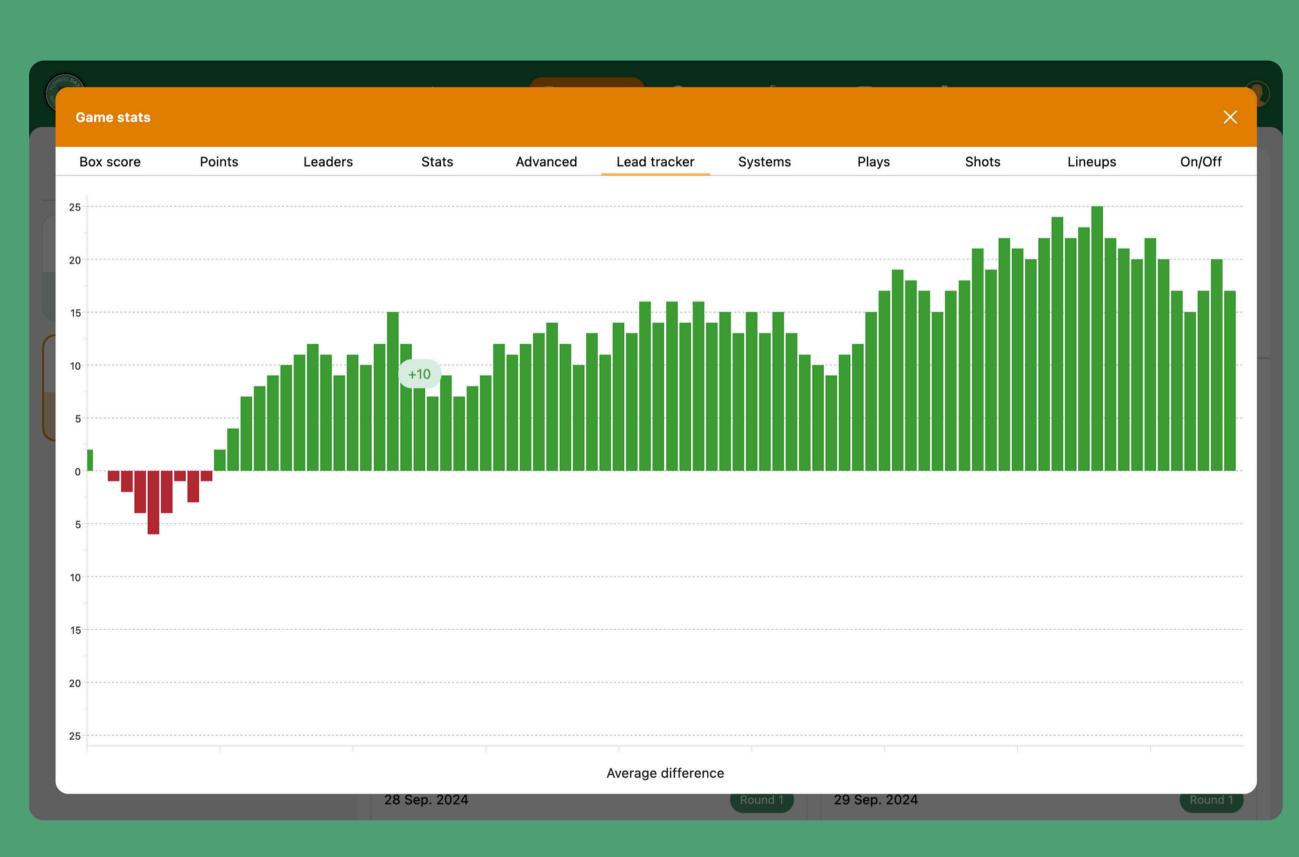
On/Off

Game advanced stats

	ING OF								_		
	Game stats										×
	Box score	Points	Leaders	Stats	Advanced	Lead tracker	Systems	Plays	Shots	Lineups	On/Off
					Unicaj	a Bàsquet (Girona			≜ Dow	nload 🛛 🕐
						Four factors					
C					58.5 2	5.8 15.	9 32.3				
				e	FG% OF	RB% TOV	FTr				
						Ratings					
						16.84 e rating (OER)	95.67 Defensive rating (I				
				Neti	ating Offension		Jerensive rating (r	DER)			
						Scoring					
				1.38	1.17		116.84	76.50			
				Points per shot	Points per pos	ssession Points	per 100 possessi	ons Pace			
					0.7	1.1	1.2				
			2	28 Sep. 2024			Round 1	29 Sep. 2024			Round 1

Analyze and compare advanced stats from both teams to get a deeper understanding of their performance and efficiency throughout the game.

Lead tracker



Follow the lead minute by minute with a bar graph that shows which team was ahead and by how much throughout the entire game.

Game system stats

anu	16 Q.J.								_		4		_		_				
(a)	Game stats																		×
	Box score	Points	Leaders	;	Stats	Advanced	I L	ead tra	acker	S	ystems	6	Pla	ays		Shots	5	Lineups	On/Off
						U	Inicaja	E	Bàsquet	Girona								🗱 Default systems	(Opponents)
							Of	fensive	e plays										
			PLAYS	TIMES	SUCCESSES	FAILURES	EFF%	PTS	2PM	2PA	2P%	3PM	3PA	3P%	TOV	PFD	OER		
			Arriba 1	0	0	0	0.0	0	0	0	0.0	0	0	0.0	0	0	0.0		
			Cuernos	0	0	0	0.0	0	0	0	0.0	0	0	0.0	0	0	0.0		
			Fast break	0	0	0	0.0	0	0	0	0.0	0	0	0.0	0	0	0.0		
			Static	0	0	0	0.0	0	0	0	0.0	0	0	0.0	0	0	0.0		
			Transition	0	0	0	0.0	0	0	0	0.0	0	0	0.0	0	0	0.0		
							De	fensive	e plays										
l			PLAYS	TIMES	SUCCESSES	FAILURES	EFF%	PTS	2PM	2PA	2P%	3PM	3PA	3P%	TOV	PFD	DER		
l			Man to man	0	0	0	0.0	0	0	0	0.0	0	0	0.0	0	0	0.0		
L			Press	0	0	0	0.0	0	0	0	0.0	0	0	0.0	0	0	0.0		
			Zone	0	0	0	0.0	0	0	0	0.0	0	0	0.0	0	0	0.0		

Review detailed tables showing how each offensive and defensive system performed during the game, helping you analyze which strategies were most effective on both sides.

Game play by play

(e	inc of								0		_	
	Game stats											
	Box score	Points	Leaders	Stats	Advanc	ed	Lead tracker	Sy	stems	Plays	Shots	Lineups
-					All	Q1	Q2	Q3	Q4			
		Inicaja	3				All				•	Bàsquet Girona
							90 - 73		09:56 Juani Ma	arcos gets a defer	nsive rebound	
l	<u>2</u>		Tyson Car	ter misses a three	09:56 pointer		90 - 73					
							90 - 73		09:43 Aljami Du	urham scores a th	nree pointer	
				Alberto Díaz	09:32 assists	(Francisco)	90 - 70					
	<u>e</u>		David Krav	ish scores a three	09:32 pointer		90 - 70					
		Jor	nathan Barreiro g	gets an offensive re	09:25 ebound	-	87 - 70					
			2	28 Sep. 2024				Ro	ound 1	29 Sep. 2024		



Access the full play-by-play of the game with every action recorded in sequence, allowing you to relive each moment and analyze key plays as they happened.

Add default systems

Default systems (Opponents)				
		Offensive plays	Defensive plays	
Add team play				
Play name Fast break	Abbr. FAST	_ 1	Play name Static	Abbr. STATC
Play name	Abbr.	5	Play name	Abbr.
Transition	TRANS		Cuernos	CUE
Play name Arriba 1	Abbr. A1	2 D		
	28 Sep. 2024		Round 1 29 S	ep. 2024

Assign default offensive or defensive systems to both your team and your opponents to better organize and analyze playing styles and strategies throughout the game.

Save

 \checkmark

-

Ō

Round 1

Assign a system to an action

			•		
Systems					
Tyson Cart	09:56 er misses a three pointer	90 -	- 73		
Offe	nsive plays			Defensi	ve plays
Fast break Static	Transition	Cuernos	Man to man	Zone	Press
Arriba 1					
	28 Sep. 2024		Round 1	29 Sep. 2024	

Assign a specific offensive or defensive system to any action directly through the play-by-play, allowing for a more detailed and accurate analysis of each possession during the game.

Save

Round 1

Assign a shot type to a shooting action

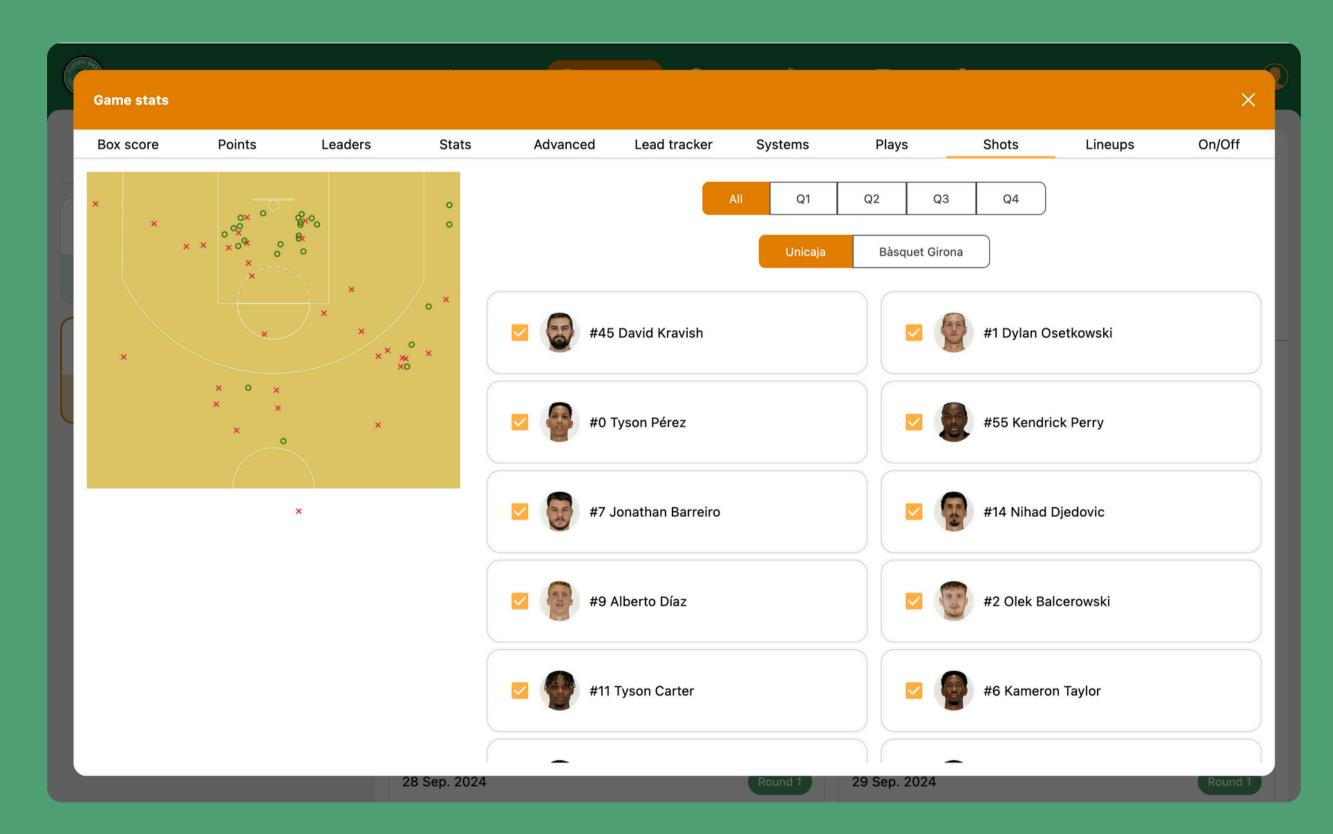
and by												
Shot selection												
09:56 Tyson Carter misses a three pointer 90 - 73												
Shot Type												
Layup		Driving layup		unk	Putback / Tip							
Alley oop		Shot	Hool	k shot	Floating jump s							
Fadeaway jump shot		Turnaround jump shot	Step back	< jump shot	Pull up jump sh							

Assign a specific shot type to any shooting action through the playby-play to enhance the precision of your analysis and gain deeper insights into scoring patterns.

Save

Round


Shots by players or quarters



View detailed shooting charts filtered by quarter or player to analyze shot selection and efficiency with greater precision throughout the game.

Game lineups

(WIG BA							_	e			_		
	Game stats													
	Box score	Points	Leaders	Stats	Adv	vanced	Lead tra	cker	Systems	Pla	ays	Shots		Lineups
		SI	how opponent's	s stats	Unicaja	Bàsqu	uet Girona		Box score	Advan	ced	🛨 Downloa	d 🕐	
l		LINEUF	PS MIN	POSS	OER	DER	NET	EFG%	TS%	3PAR	FTR	ORB%	DRB%	TRB%
		4 Tyler Kalinoski, # #9 Alberto Díaz, #4 David Kravis	45 07:08	11.3	203.7	72.8	130.9	86.4	105.7	63.6	36.4	25.0	0.0	70.0
		Oppone	nt 07:08	12.4	72.8	203.7	-130.9	40.0	35.3	10.0	20.0	0.0	75.0	30.0
	#1 Dylan Osetkows #14 Nihad Djedo	ski, #11 Tyson Carte vic, #33 Killian Tilli #55 Kendrick Per	ie, 05:28	11.8	160.6	57.4	103.2	70.8	96.2	41.7	25.0	50.0	83.3	70.0
		Oppone	nt 05:28	10.4	57.4	160.6	-103.2	22.2	22.5	55.6	22.2	16.7	50.0	30.0
	Balcerowski, #7 Jo	Osetkowski, #2 Ole nathan Barreiro, # . #55 Kendrick Per	14 05:11 rv	8.6 3 Sep. 2024		76.6	-30.3	20.0	22.5 Round 1	50.0	0.0 p. 2024	12.5	0.0	41.7
			20	5 00p. 202						20.06	0. 2024			



Analyze lineup performance during the game with flexible options to include or exclude opponent stats and to switch between basic or advanced metrics for deeper insight.

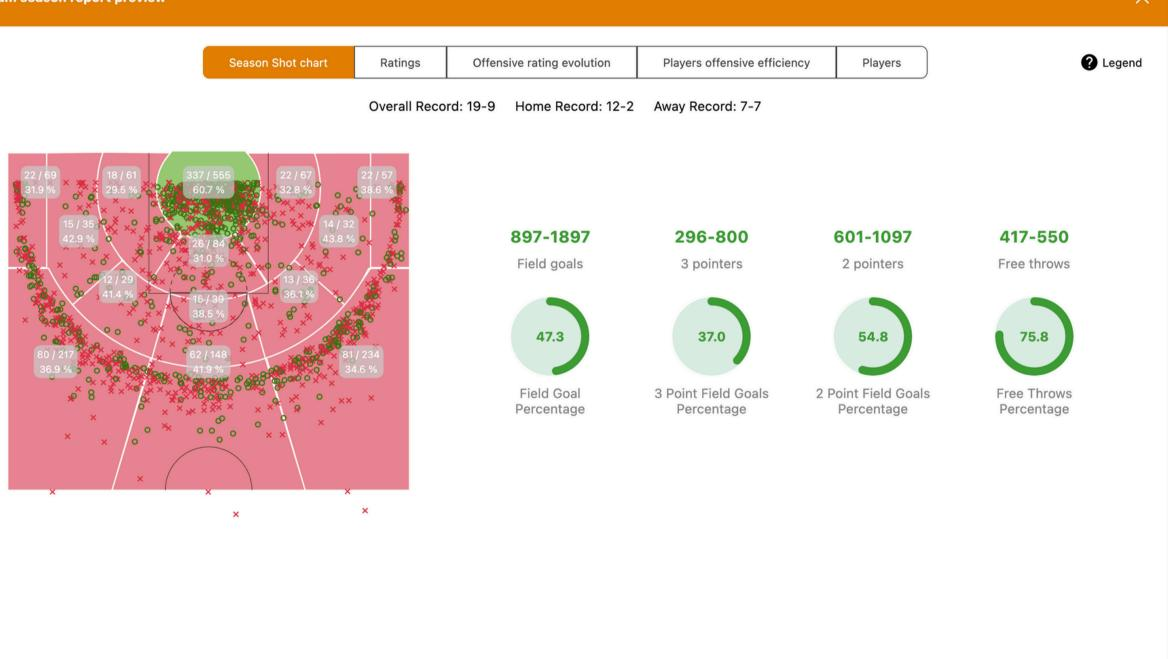
Game players on/off

SHIMAG OFA									e			_				
Game	stats															×
Box sc	core	Points	Leaders	State	s 4	dvanced	Lead	tracker	Systems		Plays	Sh	ots	Lineups	6	On/Off
		~ 5	Show opponen	t's stats	Unicaja	Bà	squet Girona	a (Box score	ļ	Advanced	⊥ Dov	vnload	0		
Ν	۱°	PLAYER	ON/OFF	MIN	POSS	OER	DER	NET	EFG%	TS%	3PAR	FTR	ORB%	DRB%	TRB%	AST/TOV
	0	Tyson Pérez	ON	15:48	30.1	142.6	105.4	37.2	71.2	87.3	46.2	38.5	36.4	90.9	63.6	2.0
C			OFF	24:12	46.9	100.2	89.9	10.4	50.0	56.2	46.2	28.2	20.0	77.8	47.4	1.2
		Opponent	ON	15:48	28.5	105.4	142.6	-37.2	56.8	49.3	27.3	27.3	9.1	63.6	36.4	0.7
			OFF	24:12	47.8	89.9	100.2	-10.4	45.9	49.0	40.5	29.7	22.2	80.0	52.6	0.5
U	1	Dylan Osetkowski	ON	15:46	30.7	107.6	63.4	44.1	52.0	60.7	48.0	36.0	25.0	80.0	55.6	1.5
			OFF	24:14	46.3	123.0	116.5	6.5	62.5	72.6	45.0	30.0	26.3	85.7	51.5	1.5
		Opponent	ON	15:46	30.0	63.4	107.6	-44.1	28.0	32.8	40.0	20.0	20.0	75.0	44.4	0.4
			OFF	24:14	46.3	116.5	123.0	-6.5	66.2	59.6	32.4	35.3	14.3	73.7	48.5	0.6
	2	Olek Balcerowski	ON	16:38	31.2	86.5	103.5	-17.1	43.8	47.9	45.8	33.3	15.4	70.0	39.1	0.7
			OFF	23:22	45.8	137.5	90.0	47.5	67.1	82.3	46.3	31.7	33.3	89.5	62.2	2.3
		Opponent	ON	16:38	31.9	103.5	86.5	17.1	53.8	60.0	34.6	19.2	30.0	84.6	60.9	0.3
			OFF	23:22	44.4	90.0	137.5	-47.5	47.0	42.8	36.4	36.4	10.5	66.7	37.8	0.8
	4	Tyler Kalinoski	ON	16:41	30.0	136.5	100.9	35.6	69.6	76.0	43.5	52.2	25.0	81.8	57.9	1.8
			OFF	23:19	47.0	104.3	92.3	11.9	52.4	62.0	47.6	21.4	26.1	83.3	51.2	1.3
		Opponent	ON	16:41	29.7	100.9	136.5	-35.6	52.2	53.0	13.0	39.1	18.2	75.0	42.1	0.3
				28 Sep. 20	24				Round 1	2	9 Sep. 2024					Round 1

Analyze player on and off court impact during the game with options to include or exclude opponent stats and to switch between basic or advanced metrics for a deeper understanding of performance.

Team advanced report

Team season report preview



Season Shot Chart

Advanded Ratings

OER-DER Evolution

Players Efficiency

Players Profiles

Advanced ratings

Team season report preview Season Shot chart Ratings Offensive rating evolution Players offensive efficiency Players Overall Record: 4-0 Home Record: 2-0 Away Record: 2-0 NET 27.6 -27.6 DER 124.5 96.9 OER 96.9 124.5 **Points procedure** PP3PS 0.9 1.2 PP2PS 1.0 1.2 PPFT 0.7 0.7 Four factors Advanced eFG% TRB% 60.3 48.8 55.2 44. ORB% DRB% 29.4 21.8 78.2 4.3 TOV% BLK% 5.3 14.6 18.8 TOV% 26.3 FTr 33.8 14.6 18.8 STL% 10.2 7.6 AST% 21.7 15.9 TS% 66.2 4 3PAr 42. 42.7

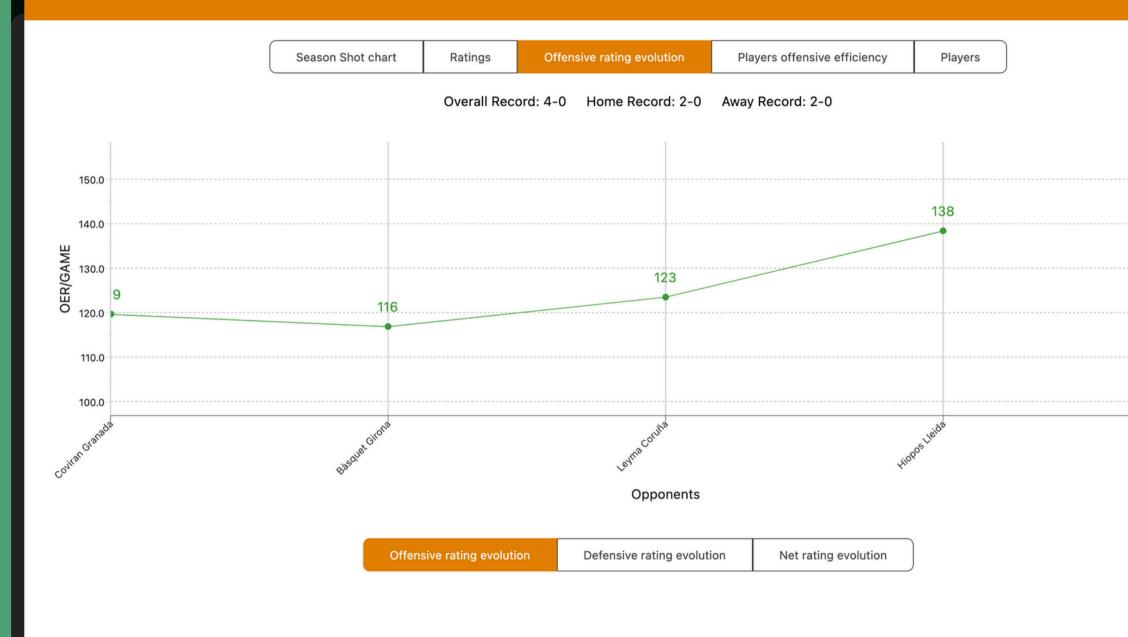
	×	
	Legend	
.8		
9.1		
5		

Compare your team's performance against opponents through visual bar charts focused on advanced stats. Quickly spot key differences across key metrics.

Offensive and defensive evolution

Legend

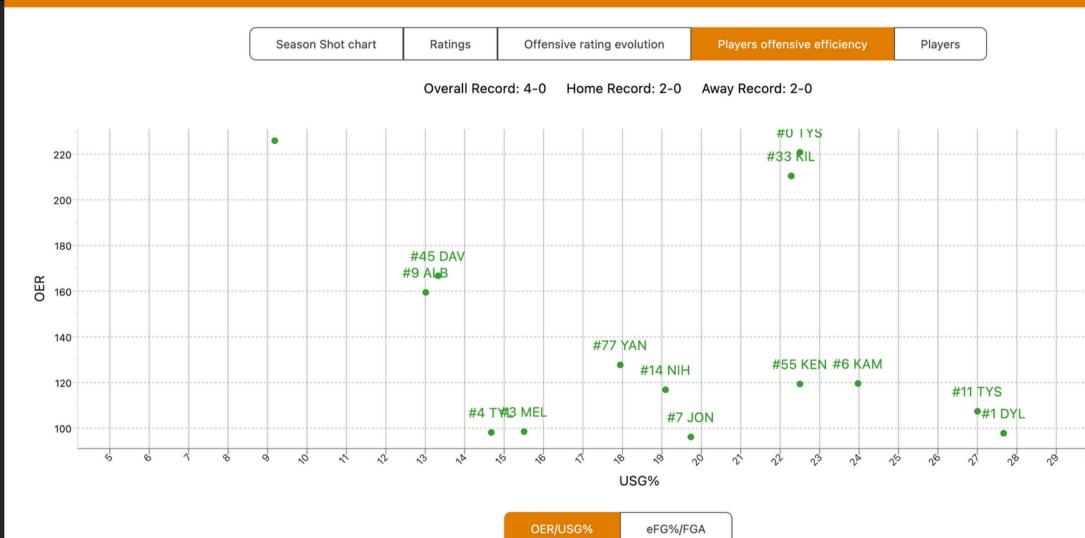
Team season report preview



Team's evolution throughout the season with graphs showing offensive and defensive performance by round, along with net rating to measure overall efficiency and progress over time.

Players offensive efficiency

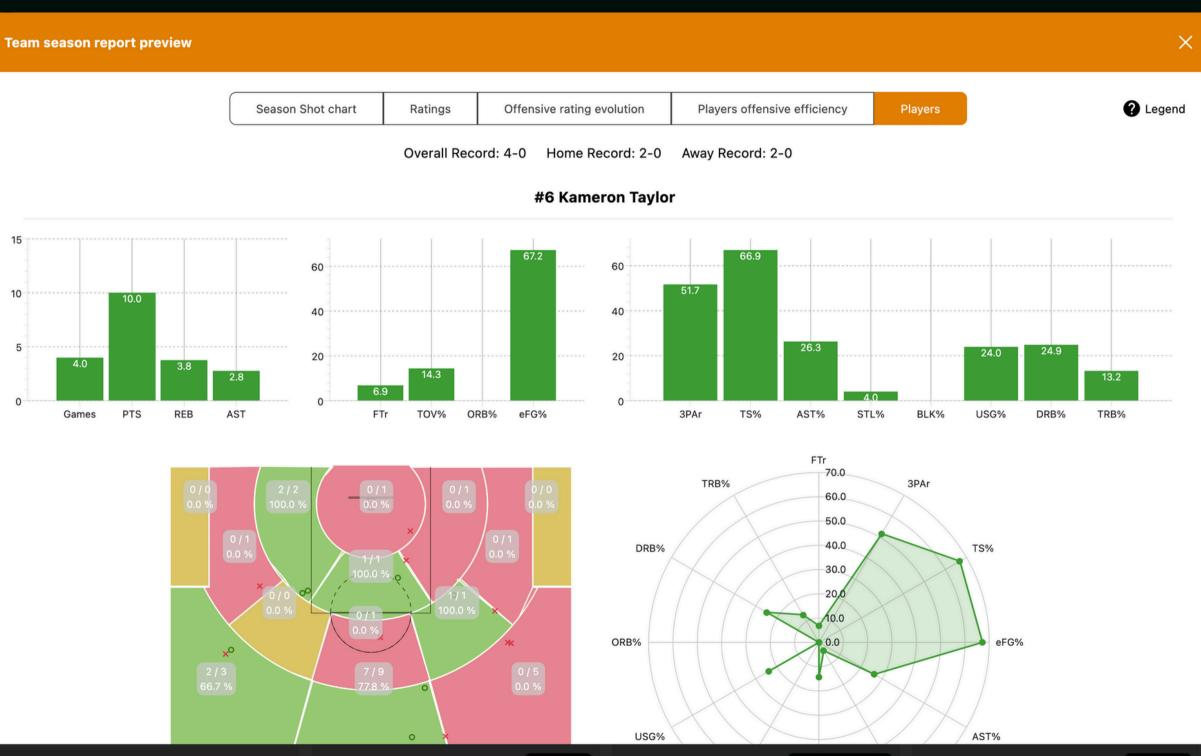
Team season report preview





Visualize player offensive efficiency with two distribution graphs that highlight how each player performs compared to teammates. **Easily identify** outliers, trends and overall balance.

Team players advanced profiles



Explore a complete advanced profile for each player on the team, featuring key metrics and visual breakdowns to better understand their performance and impact on the game.